

MODEL	D	0	С
6''	6''	7 1/2"	3/4"
8''	8''	9 1/2"	3/4
10''	10''	12"	1"
12"	12''	14''	1"
14''	14"	16 1/2"	1 1/4"
16''	16"	18''	1 1/4"
20''	20''	23 3/8"	2 3/4"

			DIMENSIONS ARE IN INCHES TOLERANCES: ±1/32 FRACTIONAL ± ANGULAR: MACH ± BEND ± TWO PLACE DECIMAL ±
PROPRIETARY AND CONFIDENTIAL			THREE PLACE DECIMAL ±
THE INFORMATION CONTAINED IN THIS DRAWING IS THE SOLE PROPERTY OF			MATERIAL
AIRCONCEPTS, INC. ANY			
REPRODUCTION IN PART OR AS A WHOLE WITHOUT THE WRITTEN PERMISSION OF	NEXT ASSY	USED ON	FINISH
AIRCONCEPTS, INC IS PROHIBITED.	APPLIC	CATION	DO NOT SCALE DRAWING

DATE 05-27-04 DRAWN CHECKED ENG APPR. MFG APPR. Q.A.

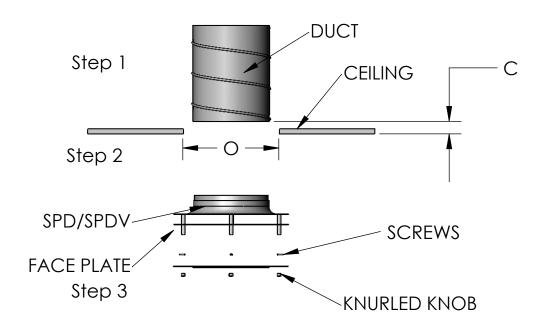
COMMENTS:

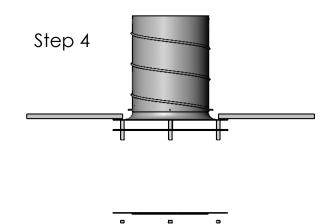
FOR INSTALLATION IN SOLID CEILING



SPD/SPDV INSTALLATION INSTRUCTION

SIZE DWG. NO. SCALE:1:2 WEIGHT: SHEET 1 OF 2





Step 1

Install duct "C" above ceiling line.

Step 2

Cut the hole in ceiling diameter "O"

Step 3

Remove the face by loosening the knurled

knobs.

Step 4

Insert SPD/SPDV frame in the duct and secure it with screws or rivets (by others).

Step 5

Place the face back on the frame and tighten it with knurled knobs.

PROPRIETARY AND CONFIDENTIAL
THE INFORMATION CONTAINED IN THIS

REPRODUCTION IN PART OR AS A WHOLE

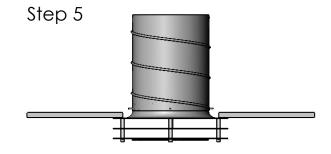
DRAWING IS THE SOLE PROPERTY OF

WITHOUT THE WRITTEN PERMISSION OF

AIRCONCEPTS, INC. ANY

AIRCONCEPTS, INC. IS

PROHIBITED.



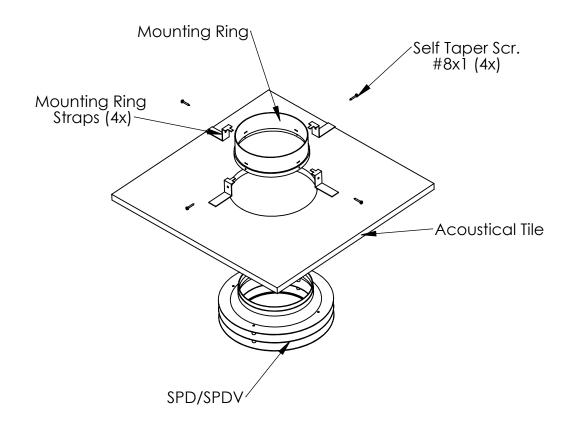
		DIMENSIONS ARE IN INCHES TOLERANCES: ±1/32 FRACTIONAL ± ANGULAR: MACH ± BEND ± TWO PLACE DECIMAL ± THREE PLACE DECIMAL ±		
		MATERIAL		
NEXT ASSY	USED ON	FINISH		
APPLIC	ATION	DO NOT SCALE DRAWING		

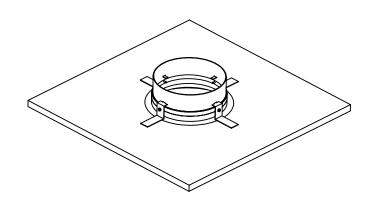
	NAME	DATE		
DRAWN		05-27-04		
CHECKED				
ENG APPR.				
MFG APPR.				
Q.A.				
COMMENTS:				

FOR INSTALLATION IN SOLID CEILING

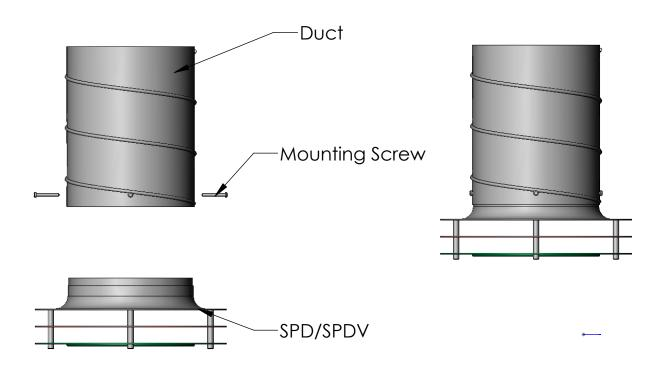


SPD/SPDV
INSTALLATION INSTRUCTION
SIZE DWG. NO. REV.





			UNLESS OTHERWISE SPECIFIED:		NAME	DATE			
			DIMENSIONS ARE IN INCHES	DRAWN	M.H.	09-25-08	AirConcepts AIR DISTRIBUTION PRODUCTS		
			ANGULAR: MACH± BEND ± TWO PLACE DECIMAL ± THREE PLACE DECIMAL ± INTERPRET GEOMETRIC	CHECKED					
				ENG APPR.					
				MFG APPR.					
PROPRIETARY AND CONFIDENTIAL THE INFORMATION CONTAINED IN THIS DRAWING IS THE SOLE PROPERTY OF AIRCONCEPTS, INC. ANY REPRODUCTION IN PART OR AS A WHOLE WITHOUT THE WRITTEN PERMISSION OF AIRCONCEPTS, INC IS PROHIBITED.				Q.A.			SPD/SPDV Acoustical Tile Installatio		
			TOLERANCING PER:	COMMENTS:					
			MATERIAL				SIZE DWG. NO.	REV	
	NEXT ASSY	USED ON	FINISH				A		
	A DDII	CATION	DO NOT SCALE DRAWING				SCALE: 1:10 WEIGHT:	SHEET 1 OF 1	



			UNLESS OTHERWISE SPECIFIED:		NAME	DATE	
ŀ			TOLERANCES: ±1/32" FRACTIONAL ANGULAR: MACH ± BEND ± TWO PLACE DECIMAL ±	DRAWN	M.H.	09-22-08	
-				CHECKED			
				ENG APPR.			
				MFG APPR.			
		INTERPRET GEOMETRIC	Q.A.			S	
			TOLERANCING PER:	COMMENTS:			
			MATERIAL				S
	NEXT ASSY	USED ON	FINISH	-			1

DO NOT SCALE DRAWING

APPLICATION

AirConcepts
AIR DISTRIBUTION PRODUCTS

SPD/SPDV Installation Instructions

SIZE DWG. NO. REV

SCALE: 1:8 WEIGHT: SHEET 1 OF 1

THE INFORMATION CONTAINED IN THIS DRAWING IS THE SOLE PROPERTY OF AIRCONCEPTS, INC. ANY REPRODUCTION IN PART OR AS A WHOLE WITHOUT THE WRITTEN PERMISSION OF AIRCONCEPTS, INC IS PROHIBITED.

PROPRIETARY AND CONFIDENTIAL